ORIGINAL RESEARCH ARTICLE

Exploring A Decade of Research on Down Syndrome: A Bibliometric Analysis

Rinu J George 1* , Manoj Kumar L^2 , Deepa T Unnikrishnan 3 , Jibin kunjavara 4 , Shiny T Sam 5

1,5TMM College of Nursing, Thiruvalla, Kerala, India

DOI: 10.55489/njcm.150420243588

ABSTRACT

Aims: Trisomy 21, the presence of a supernumerary chromosome 21, results in a collection of clinical features commonly known as Down syndrome (DS). DS is among the most genetically complex of the conditions that are compatible with human survival post-term, and the most frequent survivable autosomal aneuploidy. The research landscape of Down Syndrome is not portrayed clearly by published literature. This study aimed to analyse published literature globally by the medical fraternity in the field of Down syndrome using bibliometric analysis.

Methodology: Bibliometric information on literature regarding said topic using specific keywords was searched and collected in the Scopus database. VOSviewer (1.6.18) was applied to conduct bibliometric analysis and visualization.

Results: The study highlighted the most significant journals, authors, co-cited authors, institutions, keywords co-occurrence, and most contributed countries in the area of Down syndrome based on bibliometric analysis of studies taken from the database of Scopus for the past ten years (2014–first quarter of 2023).

Conclusion: This analysis applied state-of-the-art bibliometric and scientific mapping methods to provide researchers and other stakeholders with a panoramic view of Down syndrome from 2014 –2023. Publications in the field show a stable trend, within developed countries. Funding support is much needed to proceed with such topics as Down syndrome and that may be the reason why underdeveloped countries are still behind in the field.

Keywords: Down Syndrome, Chromosome, Bibliometric Analysis

ARTICLE INFO

Financial Support: None declared Conflict of Interest: None declared

Received: 05-12-2023, **Accepted**: 26-02-2024, **Published**: 01-04-2024 *Correspondence: Dr Rinu J George (Email: rinugeorge57@yahoo.com)

How to cite this article: George RJ, Kumar LM, Unnikrishnan DT, Kunjavara J, Sam ST. Exploring a Decade of Research on Down Syndrome: A Bibliometric Analysis. Natl J Community Med 2024;15(4):259-267.

DOI: 10.55489/njcm.150420243588

Copy Right: The Authors retain the copyrights of this article, with first publication rights granted to Medsci Publications.

This is an open access journal, and articles are distributed under the terms of the Creative Commons Attribution-Share Alike (CC BY-SA) 4.0 License, which allows others to remix, adapt, and build upon the work commercially, as long as appropriate credit is given, and the new creations are licensed under the identical terms.

www.njcmindia.com | pISSN09763325 | eISSN22296816 | Published by Medsci Publications

²Caritas Hospital and Institute of Health Sciences, Kerala, India

³MOSC Medical College, Kolenchery, Kerala, India

⁴Hamad Medical Corporation, Qatar

Introduction

Down syndrome (DS) is the prevailing autosomal chromosomal anomaly in humans that is viable after birth, with an estimated prenatal mortality rate of 70-80% and occurs in approximately 1 in 700 live births. The syndrome under consideration is distinguished by a distinct congenital phenotype that encompasses cognitive impairment, reduced muscle tone, and the manifestation of neuropathological features associated with Alzheimer's disease occurring once the individual reaches 35 years of age. The syndrome is referred to as Down syndrome, named in honor of the English physician John Langdon Down, who initially documented its distinctive traits in 1866 (Down, 1866).1-3 The phenotype of Down syndrome, also known as trisomy 21, is distinguished by anomalies that impact a wide range of organs and organ systems.^{1,4} While there is considerable variation in the degree and severity of abnormalities observed among individuals, it is universally acknowledged that all persons with this condition exhibit some type of intellectual disability.⁵ This handicap has been linked to certain regions of the brain as well as the impaired execution of certain cognitive activities.6 Individuals diagnosed with Down syndrome (DS) exhibit a heightened susceptibility to several health disorders, such as hypothyroidism, autoimmune illnesses, obstructive sleep apnea, epilepsy, and auditory and visual impairments.⁷ The initial documentation of an association between an additional chromosome 21, known as a supernumerary

chromosome 21, and the phenotypic characteristics of Down syndrome (DS) was initially disclosed in 1959.8 This finding served as a significant milestone in the advancement of genetic medicine.9 The condition known as Down syndrome (DS) is mostly caused by the presence of an additional copy of chromosome 21, resulting in a full trisomy of this chromosome in around 95% of instances. 10 The other instances can be attributed to either mosaicism for chromosome 21 or the acquisition of a structural rearrangement resulting in partial trisomy of a significant portion of its genetic material. Full trisomy 21 and mosaicism are non-heritable conditions that arise due to abnormalities in cell divisions during the early stages of egg, sperm, or embryo development.^{11,12} Despite the substantial knowledge available on Down syndrome (DS), individuals may still encounter challenges in effectively managing and comprehending the condition at times.13

Bibliometric analysis (BA) helps to quantify and portray the research landscape of a particular field of interest. BA compares and creates maps to find the networking of research publications across countries, journals, institutions, and so on. BA is having an uptrend in medical research prior to engaging in a systematic review.^{14,15} Hence, conducting a BA will reveal the nature of research conducted in the field of Down syndrome which in turn implicates policymakers and stakeholders about the necessity of further research. Therefore, this present study aims to conduct a BA of global publication in the field of Down syndrome over a decade.

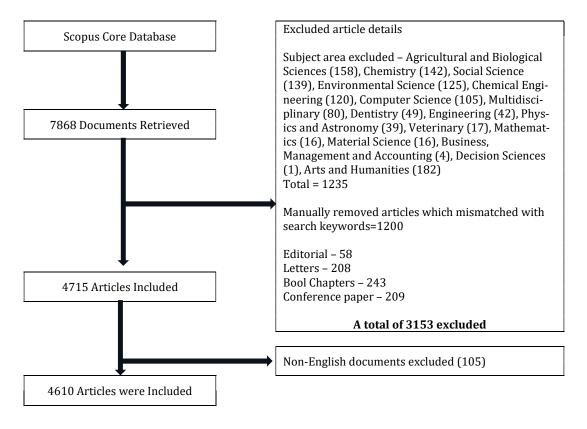


Figure 1: Flow Chart of Data Collection

METHODOLOGY

Data sources: This study was conducted in accordance with steps and procedures proposed by a cardinal article, which proposed the crux of bibliometric analysis. Commonly Web of Science, Dimensions, PubMed, Google Scholar, and Scopus are used for research analysis, as these databases show correlations across citation counts and article counts. However, to avoid bias associated with different bibliometric formats of databases we utilized Scopus for literature search. Following the guidelines of BA, the search strategy formulated was based on the review of literature for systematic reviews. Pertinent keywords were identified and MeSH terms were selected before implementing the search in the database.

The phrase "Down's syndrome" OR "trisomy" OR "chromosome" OR "mongolism" OR "genetic" OR "prenatal" AND children OR "child" OR "infant" OR "toddler" OR "preschooler" OR "mother" was used in order to include all publications about research in down syndrome located in Scopus database. The Boolean operator "AND" was used to limit the search to publications that addressed all fields simultaneously. The asterisk was included in order to replace the word endings in order to encompass all possible endings. The time span was from 2014 to the first quarter of 2023, only articles and review articles published in the English language are included for analysis. The procedure of data collection is presented in Figure 1. Initially, the principal investigator conducted a search in the Scopus database using the search terms described above, hitting 7868 records. Subsequently, documents that were not articles or review articles were excluded, and sources almost unrelated to the health and health sciences field were also excluded. 4715 records were obtained. Finally, after excluding 105 documents that were not published in English, 4610 documents were finally included in the analysis. Data analysis: Java-based bibliometric tool, VOS viewer (1.6.18) was used to analyze data extracted from the database. VOS viewer was used to conduct citation analysis for authors, countries, and institutions. Bibliometric coupling for journals, keyword occurrences, and co-citation networks of authors were generated. Total link strength was automatically calculated by VOS viewer and percentage using windows Microsoft Excel. The nodes in the figures indicate the number of publications and links that represent collaborations between items, the higher the collaboration thicker the lines across nodes.

RESULTS

Global Publications Trends: A total of 4610 publications were included in the final analysis, which included 4047 articles and 563 review articles. The publications included in this study received a total of 47561 citations, and each publication received an average of 10.3 citations. The annual distribution of publications is shown in Figure 2. From 2014 to 2023, there was an increasing publication trend in the field of Down syndrome when it reached the peak of annual publication (646 documents) in 2022. Throughout the period of 10 years, an average of 461 documents were published per year

Analysis of countries and organizations: In the field of research related to Down syndrome, a total of 132 countries contributed to at least one publication between 2014 and 2023. As shown in Table 1, the USA had the highest number of publications in the field (592 documents), accounting for 36.05% of the total, followed by the United Kingdom, Australia, Italy, and Canada. The USA had the highest ACI followed by Sweden and the UK which depicts the significant quality of research in the arena of Down syndrome. The top 15 countries that were active in this area of research publications are presented in Table 1; the inclusion criteria set was countries with a minimum of five publications and a minimum of five citations for each document (h index 5), and 60 countries met these criteria.



Figure 2: Graph showing annual publications in the field of Down syndrome

Table 1: Top 15 active countries in research related to Down syndrome

Sr No	Country	Documents	Percentage	Citations	ACI	TLS
1	United States	592	36.05%	26277	44.38	164
2	United Kingdom	187	11.39%	6629	35.4	101
3	Australia	96	5.85%	2384	24.83	31
4	Italy	95	5.79%	2827	29.75	57
5	Canada	87	5.30%	4611	53	55
6	India	81	4.93%	781	9.64	17
7	Brazil	74	4.51%	1029	13.9	13
8	France	55	3.35%	1710	31.09	48
9	China	52	3.17%	560	10.7	19
10	Germany	46	2.80%	1285	27.93	49
11	Japan	43	2.62%	761	8.39	14
12	Sweden	40	2.44%	1456	36.4	22
13	Turkey	36	2.19%	321	8.9	06
14	Netherlands	35	2.13%	905	25.85	31
15	Denmark	34	2.07%	981	28.85	34

ACI- Average Citations per Item, TLS – Total Link Strength

Table 2: Top 10 active organizations in research related to Down syndrome

No.	Organizations	Country	Documents	%	Citations	TLS
1	National center on birth defects and developmental	United States	10	63.5	635	9
	disabilities, centers for disease control and prevention,					
2	Atlanta, ga, united states	United Chates	7	1 7	12	1 5
2	Department of Epidemiology, University of North Carolina, chapel hill, NC, united states	United States	7	1.7	12	15
3	Department of Pathology, Ohio state university, Colum-	United States	5	112	560	12
	bus, oh, united states					
4	Division of pediatric epidemiology and clinical re-	United States	5	27	135	13
	search, department of pediatrics, university of Minne-					
5	sota, Minneapolis, mn, united states	United Chates	5	3.4	17	19
5	New jersey department of health and senior services, Trenton, NI, united states	United States	5	3.4	17	19
6	University of Minnesota cancer center, Minneapolis,	United States	5	25.8	129	12
	mn, united states					
7	Department of Pediatrics, college of medicine, universi-	United States	4	14.25	57	16
	ty of Arkansas for medical sciences, little rock, ar, unit-					
0	ed states	Hadead Chakaa	4	0.75	25	1.0
8	Department of epidemiology, college of public health, university of Iowa, Iowa city, ia, united states	United States	4	8.75	35	16
9	New York state department of health, troy, ny, united	United States	3	.03	01	19
	states	2	-	.00		
10	Department of human genetics, emory university, At-	United States	3	17.6	53	09
	lanta, ga, united states					

TLS- Total Link Strength

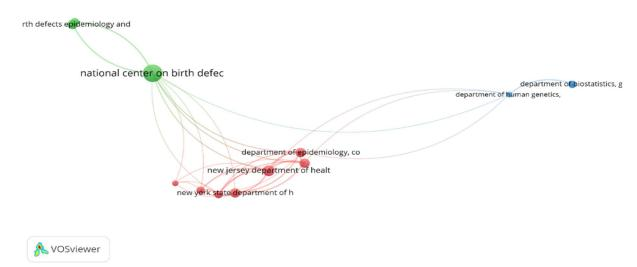


Figure 3: Active organizations and linkages between them

The top ten organizations involved in extensive research on the field are presented in Table 2, organizations with h index 3 were sorted and 35 organizations with 5 clusters met the threshold, which reveals National Center on Birth Defects and Developmental Disabilities, Centers for Disease Control and Prevention, Atlanta, United States followed by Department of epidemiology, university of north Carolina, chapel hill, NC, united states have a significant number of publications and citations for their publications. All the top contributed organizations belonged to the United States, Fig 3 illustrates the further explanation of clusters and the linkages between the organizations.

Analysis of Journals

ACI- Average Citations per Item, IF-Impact Factor: Table 3 highlights the sources of publications and the total number of publications over the same time frame. We set inclusion criteria of h index 2 for journals and 635 journals met the criteria American Journal of Medical Genetics and Journal of intellectu-

al disability research stood first and second.

Collaborative Network of Countries in Research:

Research collaboration of countries in the arena of DS was done with the mapping of a minimum of two documents and five citations as the threshold. Out of 131 countries 82 met the criteria and a network map was created as **Figure 4**. The network was spread out in 16 clusters with a total LS 0f 485 United States led as the top country with maximum collaborations followed by the United Kingdom, Italy, Germany, and China. These can be correlated with the number of documents and total link strength of each country mentioned in **Table 1**.

Citation and co-citation network of authors: Of the 201720 authors, only 1969 authors met the threshold of h index 25; among them, Skotko B G received a maximum citation of 395 followed by Marcus L with 360 citations and Fidler D J with 352 citations stood in the third position. there were links associated with some authors. **Figure 5:** depicts the cocitation network of authors globally;

Table 3: Top ten active journals in the domain of research in Down syndrome

Journal	Documents	%	Citations	ACI	IF	Quartile
American journal of medical genetics	163	25.00	1651	22.03	2.58	Q2
Journal of intellectual disability research	106	16.26	1550	20.68	3.64	Q2
International journal of pediatric otorhinolaryngology	80	12.27	749	9.99	1.62	Q2
Journal of pediatrics	74	11.35	1070	14.28	5.1	Q1
Pediatric blood and cancer	48	7.36	388	5.18	3.83	Q1
International journal of environmental research and public health	38	5.83	148	1.97	4.61	Q2
Journal of pediatric surgery	38	5.83	471	6.28	2.6	Q1
American journal on intellectual and developmental disabilities	36	5.52	377	5.03	2.29	Q1
Pediatric Cardiology	35	5.37	265	3.54	1.83	Q2
Otolaryngology - head and neck surgery	34	5.21	826	11.02	1.62	Q1

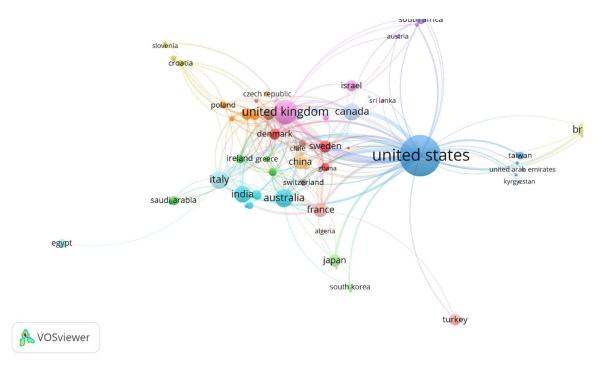


Figure 4: Bibliometric Coupling of countries with the most research collaborations

Note: The figure was generated using a Java-based bibliometric tool, VOS viewer (1.6.18)

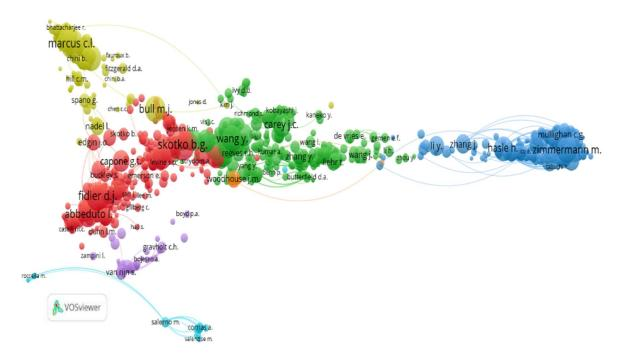


Figure 5: Co-citation network of authors

Note: figure 5 was generated using a Java-based bibliometric tool, VOS viewer (1.6.18)

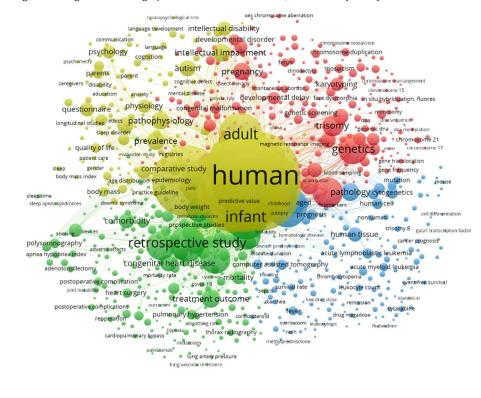


Figure 6: Keyword network analysis

Keyword analysis and co-occurrence

VOSviewer

Table 4 reflects the most frequently used keywords in the research works related to Down syndrome. Keywords with a minimum of 10 occurrences were included, 20 keywords out of a total of 1001 that meet the threshold were analyzed for occurrences and ranked up to 20. Words with TLS such as human (115187), article (3877), female (3554), and child

(3624). Other prominent keywords include; humans. male, down syndrome, preschool child, adolescent, major clinical study, infant, controlled study, adult, priority journal, child, preschool, clinical article, retrospective study, complication, case report, genetics

Fig 6: highlights the co-occurrence of keywords. These keywords may be helpful for academicians and authors to delve into the evolving literature on

Down syndrome and the research associated with it. Keyword clustering with clusters contributes to the explorations and current hot spots of research in Down syndrome depicted in Figure 6.

Analysis of funding agencies: Among all publications in the field of Down syndrome from 2014–2023, a total of 3818 research received at least one

grant. Table 5 presents the top ten funding agencies that provided the largest number of grants, with seven from the USA and one each from China, Japan, and the United Kingdom. The National Institutes of Health (USA) 643 studies and the National Natural Science Foundation of China 524- studies stood first and second position in promoting grants.

Table 4: Top twenty high-frequency keywords in the domain of Down syndrome

Rank	Keyword	Occurrences	Rank	Keyword	Occurrences
1	Human	4353	11	Infant	1579
2	Article	3877	12	Controlled Study	1497
3	Child	3624	13	Adult	1493
4	Female	3554	14	Priority Journal	1492
5	Humans	3424	15	Child, Preschool	1460
6	Male	3264	16	Clinical Article	1317
7	Down Syndrome	3119	17	Retrospective Study	1169
8	Preschool Child	1916	18	Complication	909
9	Adolescent	1711	19	Case Report	900
10	Major Clinical Study	1708	20	Genetics	879

Table 5: Top 10 funding agencies in the field of Down syndrome

Sr no	Agency	Quantity	Country
1	National Institutes of Health	643	USA
2	National Natural Science Foundation of China	524	China
3	Eunice Kennedy Shriver National Institute of Child Health and Human Development	256	USA
4	National Institute of Child Health and Human Development	206	USA
5	National Cancer Institute	171	USA
6	Japan Society for the Promotion of Science	166	Japan
7	National Centre for Advancing Translational Sciences	161	USA
8	National Heart, Lung, and Blood Institute	154	USA
9	Medical Research Council	104	UK
10	National Institute of Mental Health	94	USA

DISCUSSION

Research progress in the field of Down syndrome can be estimated based on the quantity and trend of annual publications and citations. In general, the number of publications in this field has always maintained a decent number of publications and increased in the past two years significantly, publications in this field have entered a period of rapid growth during the COVID-19 pandemic times, indicating that research on Down syndrome has received increasing attention in recent years. The probable association of this context could be that patients with Down syndrome have immunological dysregulation linked to heightened interferon activity, which may result in a more intense cytokine storm and a greater probability of severe COVID-19 symptoms.18-21

The USA contributed the largest quantity of publications and had the strongest collaborative network followed by the United Kingdom and Australia. In contrast to other active developed countries in this field developing countries had a smaller number of publications. The lifetime prevalence of Down syndrome is significantly rising in correlation with the expanding worldwide population. In the USA, the

population prevalence of Down syndrome surged from roughly 50,000 in 1950 (3.3 per 10,000 individuals) to over 212,000 in 2013 (6.7 per 10,000 individuals), mostly because of developments in the survival rates of children with Down syndrome.²²⁻²⁴

Among the institutions, the National Center on Birth Defects and developmental disabilities and Centers for Disease Control and Prevention, Atlanta, United States published the largest number of documents, and the majority of the other institutions were also those from the USA. In terms of institutional collaboration, only the USA institutions had strong collaborative networks. The rate of elective pregnancy terminations is affected by the accessibility and precision of screening tests in each country, the proportion of individuals opting for prenatal screening and then prenatal testing, and parental choices following a prenatal diagnosis of Down syndrome. 3,400 elective terminations due to Down syndrome were performed in the USA in 2013, leading to a 33% decrease in the number of newborns with DS born that year.^{25,26} Overall, apart from the USA, cooperation between countries and institutions was weak, thus strengthening international and institutional cooperation, especially in developing countries, is a priority in this field.

The journal with the largest number of publications American Journal of Medical Genetics with 163 publications and citations 1651stood at the topmost position, in addition to this journal like Journal of intellectual disability research, the International Journal of Pediatric Otorhinolaryngology, and the Journal of Pediatrics also actively contributed and are all quartile 1 or quartile 2 journals. The scientists with the largest number of citations, led by Skotko B. G. received a maximum citation of 395 followed by Marcus L. with 360 citations, and Fidler D. J. with 352 citations stood in the third position. Recent advancements in medical care have raised life expectancy and enhanced the quality of life for those with Down syndrome (DS). These advancements stem from both pre-clinical and clinical research, although there is still a lack of understanding regarding DS. In 2020, the NIH announced its intention to revise its DS research plan and sought feedback from the scientific and advocacy community.27

Studying DS in several areas such as clinical, pathological, genetic, cellular, and molecular fields is crucial for creating effective interventions to enhance health and well-being throughout one's life. Research in this field has thrived due to technical advancements, growing multinational partnerships, higher financing, and global advocacy campaigns.^{28,29}

LIMITATIONS

This study is embraced with certain limitations; first, the studies included for analysis are only of English language, and omissions for studies published in other languages. Secondly, to avoid differences in bibliometric data structure from distinct databases we gathered data from only one electronic database. Furthermore, only original articles and review articles were included in the analysis. Manual exclusion of articles can also lead to minor glitches in analysis and interpretation; however, the aggregated results will yield an overall research landscape.

CONCLUSION

This study reveals yearly publication trends, influential articles, the geographical distribution of research, notable authors and journals, and important areas of concentrated research activity by analyzing co-authorship, citation patterns, co-occurrence, and co-citation relationships applying bibliometric analysis and scientific mapping methods to provide researchers, policymakers, and stakeholders with a panoramic view of the field of Down syndrome. Publications in the field revealed an excellent contribution from developed countries, led by the United States; they maintained high quality and a significant number of publications as well. Only a small number of papers originated from developing countries this might be due to the expensive nature of research

concerning Down syndrome. Finally, National and international health organizations should encourage and fund researchers to do continuous assessment and research on Down syndrome, especially in low-income countries.

Abbreviations used

DS – Down Syndrome BA - Bibliometric analysis TLS- Total Link Strength ACI- Average Citations per Item, IF-Impact Factor

REFERENCES

- Galdzicki Z, J. Siarey R. Understanding mental retardation in Down's syndrome using trisomy 16 mouse models. Genes, Brain and Behavior. 2003 Jun;2(3):167-78.
- Doran E, Keator D, Head E, Phelan MJ, Kim R, Totoiu M, Barrio JR, Small GW, Potkin SG, Lott IT. Down syndrome, partial trisomy 21, and absence of Alzheimer's disease: the role of APP. Journal of Alzheimer's Disease. 2017 Jan 1;56(2):459-70.
- Centers for Disease Control and Prevention. Improved national prevalence estimates for 18 selected major birth defects United States, 1999 2001. Morbidity and Mortality Weekly Report. 2006; 54:1301-1305.
- Epstein CJ: Down syndrome (trisomy 21). In Metabolic and Molecular Bases of Inherited Disease. Edited by: Scriver CA, Beaudet AL, Sly WS, Valle D. 1995, New York: McGraw Hill, 749-794.
- Pennington BF, Moon J, Edgin J, Stedron J, Nadel L: The neuropsychology of Down syndrome: evidence for hippocampal dysfunction. Child Dev. 2003, 74: 75-93. 10.1111/1467-8624.00522.
- Nadel L: Down's syndrome: a genetic disorder in biobehavioral perspective. Genes Brain Behav. 2003, 2: 156-166. 10.1034/j.1601-183X.2003.00026. x.
- 7. Gardiner K. Gene-dosage effects in Down syndrome and trisomic mouse models. Genome biology. 2004 Sep; 5:1-4.
- LeJeune J, Gautier M & Turpin R Study of somatic chromosomes from 9 mongoloid children [French]. C. R. Hebd. Seances. Acad. Sci 248, 1721–1722 (1959).
- Antonarakis SE, Skotko BG, Rafii MS, Strydom A, Pape SE, Bianchi DW, Sherman SL, Reeves RH. Down syndrome. Nature Reviews Disease Primers. 2020 Jan;6(1):9.
- Abdel Hady S, Afifi HH, Abdel Ghany EA, Taher MB, Eid MM (2015) Micronucleus assay as a biomarker for chromosome malsegregation in young mothers with Down syndrome children. Genet Couns 26:13–19
- Alverson CJ, Strickland MJ, Gilboa SM, Correa A (2011) Maternal smoking and congenital heart defects in the Baltimore-Washington Infant Study. Pediatrics 127: e647–e653
- 12. Coppedè F. Risk factors for Down syndrome. Archives of toxicology. 2016 Dec;90(12):2917-29.
- 13. Berger J. Interactions between parents and their infants with Down syndrome. Children with Down syndrome: A developmental perspective. 1990 Mar 30; 4:101-46.
- 14. Chen C, Paul RJ. Visualizing a knowledge domain's intellectual structure. Computer. 2001 Mar;34(3):65-71.
- Kumar M, George RJ, PS A. Bibliometric analysis for medical research. Indian Journal of Psychological Medicine. 2023 May;45(3):277-82.

- Donthu N, Kumar S, Mukherjee D, Pandey N, Lim WM. How to conduct a bibliometric analysis: An overview and guidelines. Journal of Business Research. 2021 Sep 1; 133:285–96.
- 17. Sagar VA, Davies EJ, Briscoe S, Coats AJS, Dalal HM, Lough F, et al. Exercise-based rehabilitation for heart failure: systematic review and meta-analysis. Open Heart. 2015;2(1): e000163.
- 18. Espinosa JM. Down Syndrome and COVID-19: A Perfect Storm? Cell Rep Med. 2020 May 19;1(2):100019. doi: 10.1016/j.xcrm.2020.100019. Epub 2020 May 1. PMID: 32501455; PMCID: PMC7252041.
- 19. Huang C, Wang Y, Li X, Ren L, Zhao J, Hu Y, Zhang L, Fan G, Xu J, Gu X, Cheng Z. Clinical features of patients infected with 2019 novel coronavirus in Wuhan, China. The lancet. 2020 Feb 15;395(10223):497-506.
- Ruan Q, Yang K, Wang W, Jiang L, Song J. Clinical predictors of mortality due to COVID-19 based on an analysis of data of 150 patients from Wuhan, China. Intensive care medicine. 2020 May;46(5):846-8.
- Tisoncik JR, Korth MJ, Simmons CP, Farrar J, Martin TR, Katze MG. Into the eye of the cytokine storm. Microbiology and molecular biology reviews. 2012 Mar;76(1):16-32.
- 22. De Graaf G, Buckley F, Skotko BG. Estimation of the number of people with Down syndrome in the United States. Genetics in Medicine. 2017 Apr;19(4):439-47.
- 23. De Graaf G, Buckley F, Skotko B. People living with down syndrome in the USA: Births and population. Down Syndrome

- Education International https://dsuri. net/us-population-factsheet. 2019.
- 24. De Graaf G, Buckley F, Skotko B. People living with down syndrome in the USA: Births and population. Down Syndrome Education International https://dsuri. net/us-population-factsheet 2019
- 25. Bittles AH, Bower C, Hussain R, Glasson EJ. The four ages of Down syndrome. The European Journal of Public Health. 2007 Apr 1;17(2):221-5.
- 26. Down Syndrome: Research Activities and Scientific Advances | NICHD Eunice Kennedy Shriver National Institute of Child Health and Human Development [Internet]. 2018 [cited 2023 Aug 4]. Available from: https://www.nichd.nih.gov/health/topics/down/researchinfo/activities.
- 27. Hendrix JA, Amon A, Abbeduto L, Agiovlasitis S, Alsaied T, Anderson HA et al; Opportunities, barriers, and recommendations in down syndrome research. Transl Sci Rare Dis. 2021;5(3-4):99-129. doi: 10.3233/trd-200090. Epub 2021 Apr 15. PMID: 34268067; PMCID: PMC8279178.
- 28. De Graaf G, Buckley F and Skotko B, People living with Down syndrome in the USA, https://dsuri.net/us-population-factsheet.
- 29. Bull MJ. Down syndrome. New England Journal of Medicine. 2020 Jun 11;382(24):2344-52.